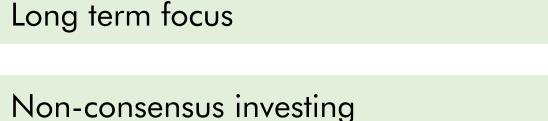
TRUEBLU

Investing in High-Quality Largecap Bluechips

- pms@ithought.co.in
- www.ithought.co.in
- +91 95000 27285




THE ITHOUGHT WAY – OUR INVESTMENT PHILOSOPHY

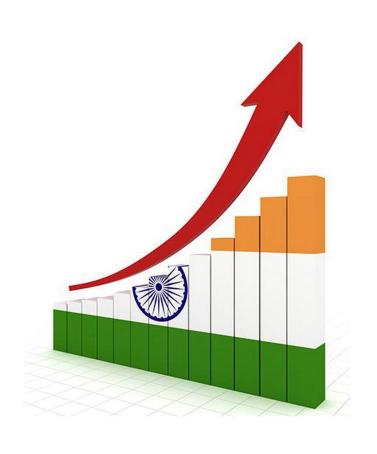


Bottom-up approach


High Focus on Risk Management



TRUBLU PORTFOLIO - CAPTURING MEGA-TRENDS!oughtpms









GLOBAL CHAMPIONS!

USP OF TRUBLU





100% Pure Large-Cap



High Active-Share



Low Churn – Buy & Hold Strategy



Zero Fixed Fees

ithoughtpms

GREAT INVESTMENT = STRONG FUNDAMENTALS + ATTRACTIVE VALUATIONS



Good Corporate Governance



Strong leadership teams with track record of execution



Industry Leaders



High ROCE



Zero or Low Leverage



Reasonable Valuations

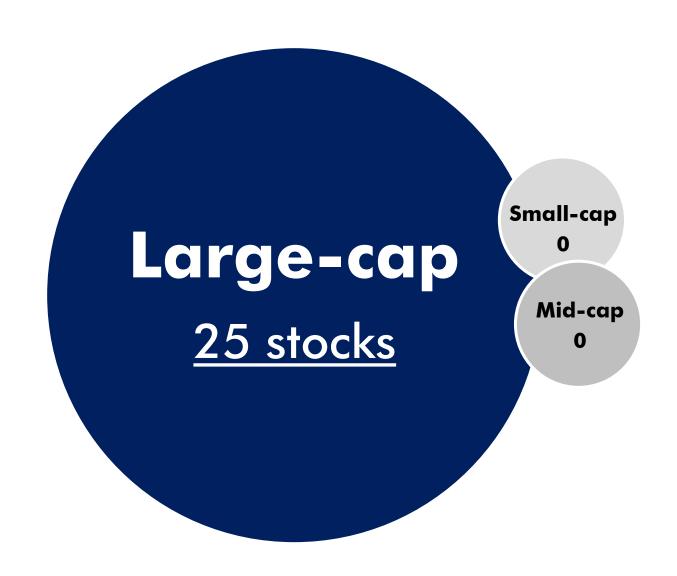
KEY PORTFOLIO QUANTS



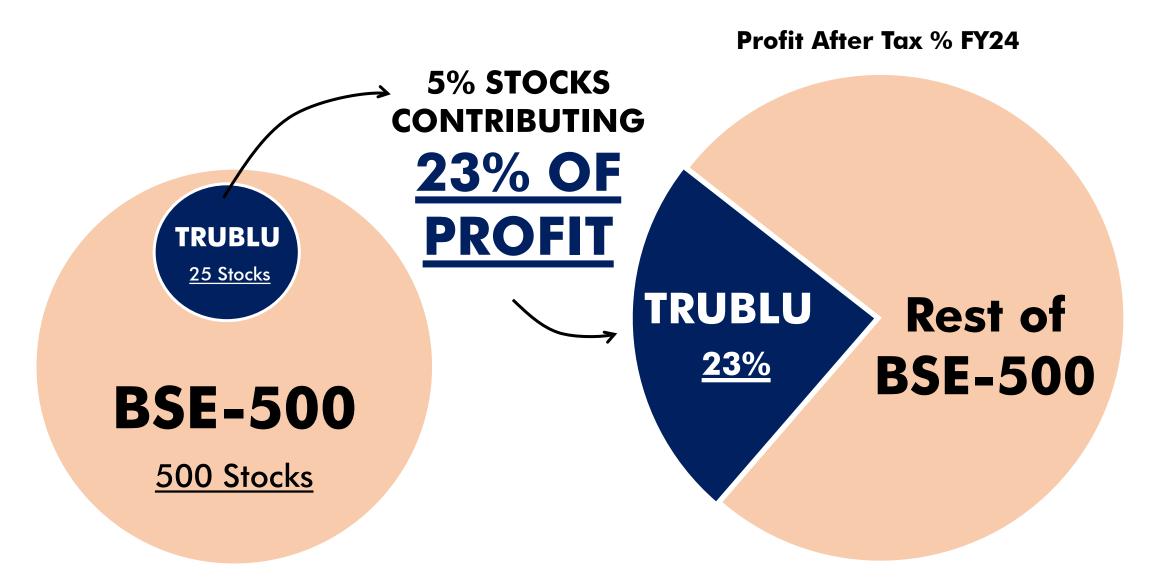
TRUBLU – 4 PILLARS



TRUBLU - MARKET CAP COMPOSITION



BSE-500 VS TRUBLU - PAT



BLUECHIP WEALTH CREATION JOURNEY



HDFC BANK – TRUBLU CHAMP 1 (1/2)



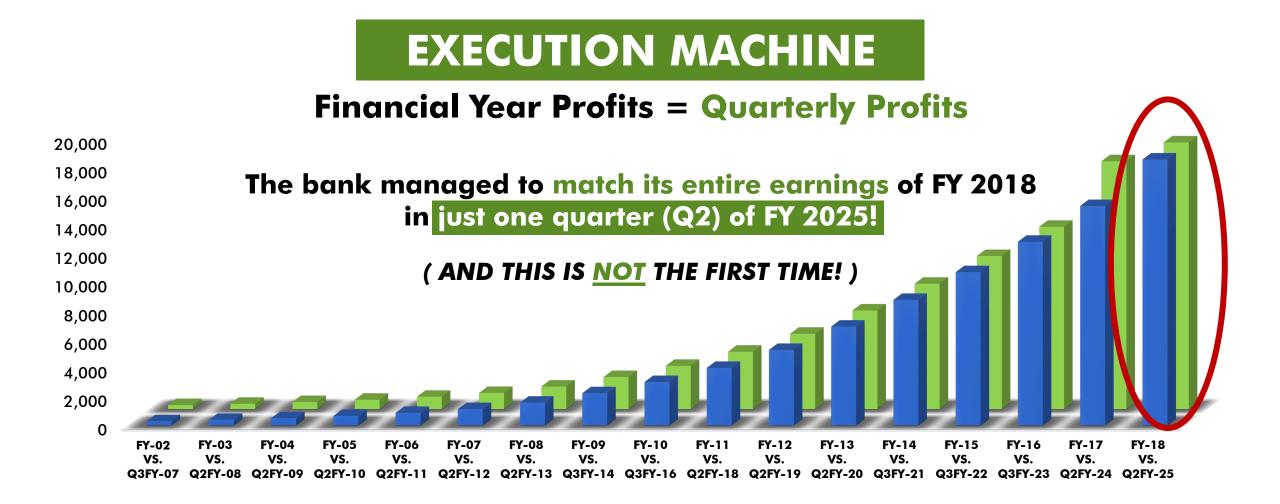


^{*}Share Price & Book Value rebased to 100 | Data taken from October 2012 till September 2024 Source: ACE Equity

HDFC BANK – TRUBLU CHAMP 1 (2/2)

FY Profit (₹ Cr)

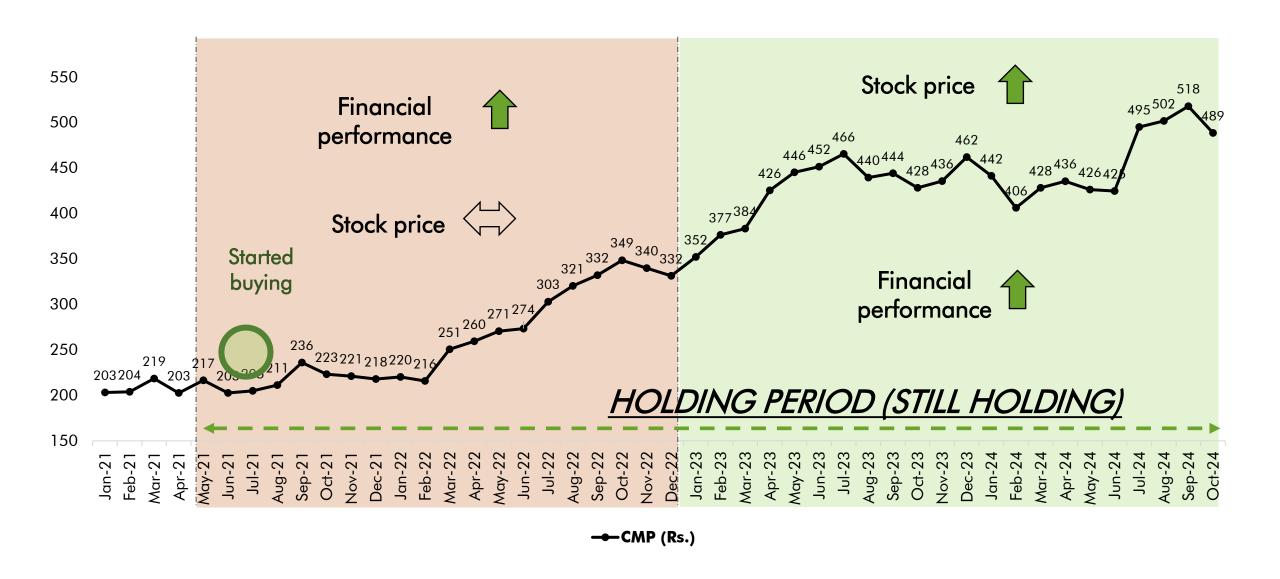
Source: ACE Equity



Qrtly Profit (₹ Cr)

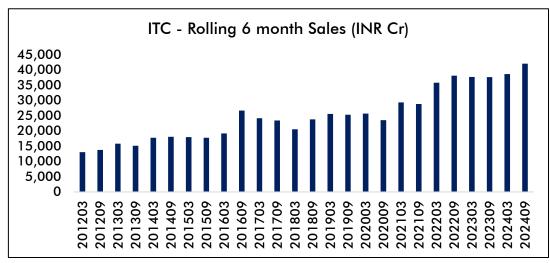
ithoughtpms

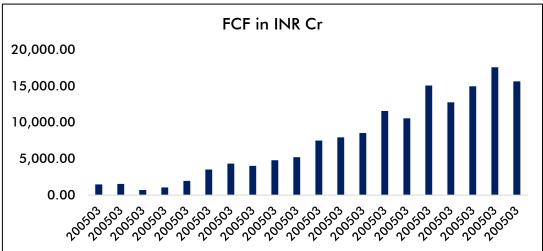
ITC LIMITED - TRUBLU CHAMP 2 (1/2)

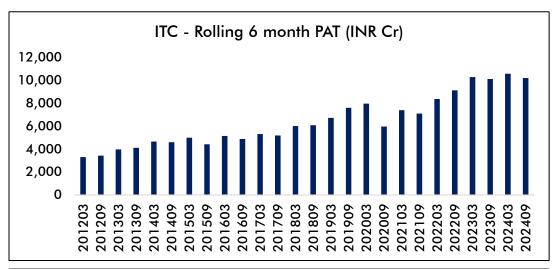


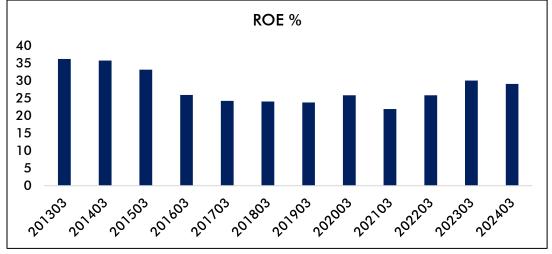
ITC LIMITED - TRUBLU CHAMP 2 (2/2)





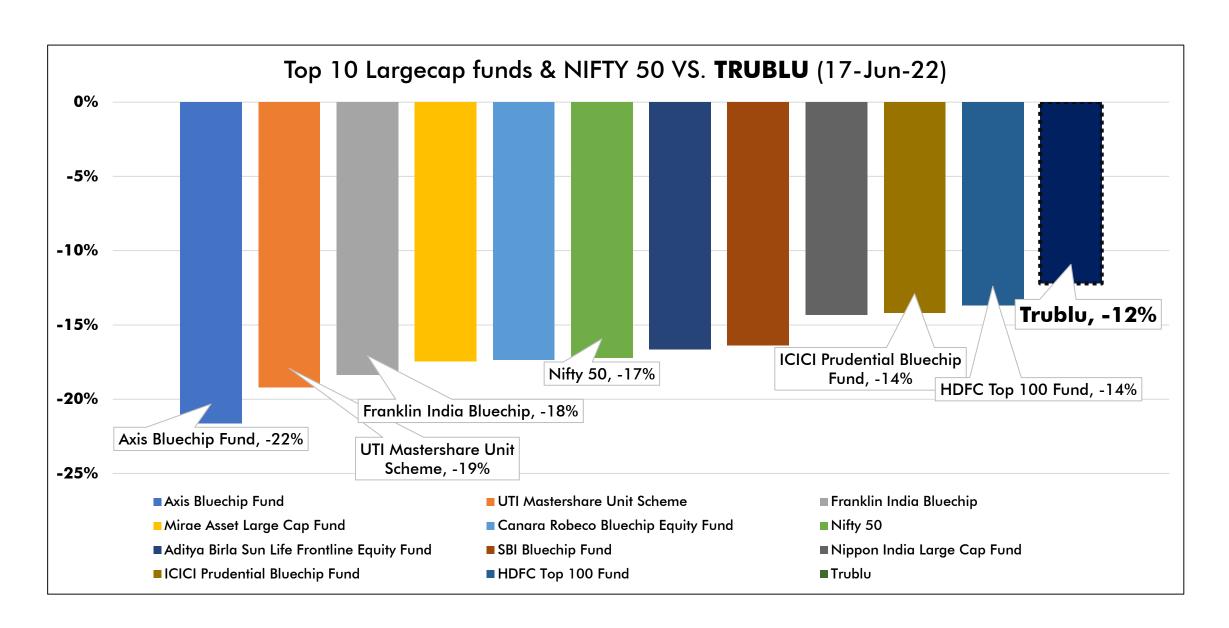




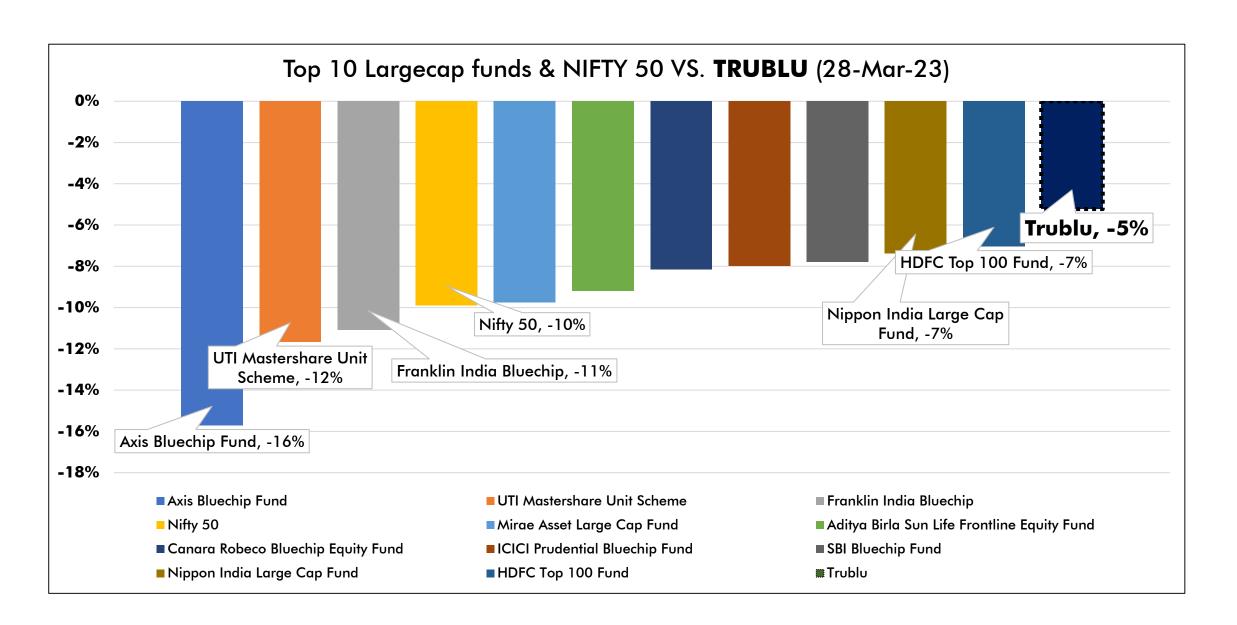


Source: ACE Equity

TOP LARGECAP FUNDS VS TRUBLU – DRAWDOWN (1/2) ithoughtpms



TOP LARGECAP FUNDS VS TRUBLU – DRAWDOWN (2/2) ithoughtpms



OUR ENDEAVOUR

RISK-ADJUSTED RETURNS

200 – 300 bps +

BENCHMARK RETURNS



TIME FRAMEWORK

3-YEAR ROLLING

THE TRUBLU PROMISE



Buying Scalable, High-Quality Bluechips



Buying Highly Profitable businesses



Long-term Wealth Creation

PRODUCT SUITABILITY



FIRST-TIME INVESTORS

RETIREMENT CORPUS



FAMILY OFFICES



INSTITUTIONAL INVESTORS

WHY YOU SHOULD OWN A TRUBLU

A resilient, high-quality portfolio that should be a part of your **CORE** wealth chest!



INVESTMENT TEAM





SHYAM SEKHAR

Ideator, Founder & Fund Manager

Mr. Shyam Sekhar has 3 decades of investing experience in franchise based high growth businesses. He follows a theme-based approach to investing. His past successes have been — identifying emerging themes to the changing economic context, investing early and realising the full potential of the investment theme. His strengths include exposure to multiple industries as a research analyst, creating large sized portfolios and investing across market cycles.



G R BALAJI

Head of Research & Co-Fund Manager

Mr G R Balaji is an MBA graduate and a passionate equity investor with over 17 years of experience in the Financial markets. He has worked with Fidelity, Reliance Capital and IIFL Wealth across various functions in Asset Management and Wealth Management. He is an active speaker in Public forums including Tamil Nadu Investor Association, SEBI Investor Meets, etc. Mr Balaji is also a regular columnist at The Hindu.

SHYAM SEKHAR

CIO & Fund Manager









FUND MANAGEMENT

BALAJI G R

Head of Research Co-Fund Manager (TRUBLU) **ROHIT BALAKRISHNAN**

Co-Fund Manager (VRDDHI)

RAJAT SETIYA

Co-Fund Manager (VRDDHI)

NIRANJAN SRIDHAR

Head of Investment Strategy (SPHERE)

HARITHA, CA, CS

Investment Strategist

RESEARCH

SANJAY, PGPMSr. Research Analyst

SENTHIL, CFASr. Research Analyst

ATHREYA, CA

Sr. Research Analyst

YASH TANNA

AISWRYA DAVE

TANISH MEHTA

Research Analyst

Research Analyst

Research Analyst

ESHWAR ARUMUGAM SANKARA NARAYANAN S

Research Analyst

Research Analyst

RUDRAKSH RAHEJA

DEEP GANDHI

Research Analyst

Research Analyst

VAISHNAVI G

Data Analyst

STRATEGY

SAMYUKTHA V, CFA

Investment Strategist

.....

HARSHIL N

Investment Strategist

SUBASH MITRA KUMAR

Investment Strategist

RHAM SARAVANAN M

AISHWARYA MAHESH

Investment Strategist

Investment Strategist

VAAISHNAVI G

Investment Strategist

INVESTMENT MANAGEMENT

GAURAV, CA

Investment Manager - PMS

PORTFOLIO PERFORMANCE

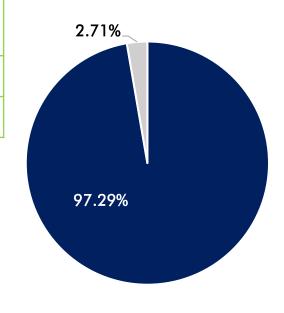


Portfolio Performance (31 Dec 2024)

	1 month	3 months	6 months	1 Year	2 Years	3 Years	Since Inception
TRUBLU	-1.38%	-7.41%	3.08%	9.85%	17.21%	13.81%	12.77%
NIFTY 50 TRI	-2.02%	-8.25%	-1.08%	10.09%	15.55%	12.17%	13.81%

- The benchmark is NIFTY 50 TRI
- Returns are post fees and expenses
- Returns less than 1 year are absolute
- Inception date: 05/03/2021
- Cash levels in portfolio as on 31 Dec 2024 are 2.71%
- Performance related information is not verified by SEBI

Portfolio Allocation



ithoughtpms

KEY TERMS

Minimum investment	₹ 50,00,000				
Benchmark	NIFTY 50 TRI				
Exit load	NIL				
Fee	Option 1: 0% Fixed Fee + Performance Fees of 20% profit share above a hurdle of 6%, no catch up.				
	Option 2: 1.00% Fixed Fee				
	All other expenses at Actuals. (Fees Excluding GST)				
Single <u>sector</u> exposure	Not exceeding 55% of portfolio NAV				
Single <u>stock</u> exposure	Not exceeding 25% of portfolio NAV				
Asset allocation	Long only fund investing in equities.				

Happy Investing!



Disclaimer

All data/information used in the preparation of this material is dated and may or may not be relevant any time after the issuance of this material. The recipient of this material is solely responsible for any action taken based on this material. ithought Financial Consulting LLP (the Portfolio Manager) takes no responsibility of updating any data/information in this material from time to time. The statements made in this presentation are forward looking and based on our current views and assumptions and involve known and unknown uncertainties that may cause actual results or events to be materially different from those expressed herewith. The information contained herein should not be construed as forecast or promise. Past performance of the Portfolio Manager may not be indicative of the performance in the future. Investments in securities are subject to market and other risks.

To know more about us, visit our website – <u>www.ithought.co.in</u>

ithoughtpms

Get in touch!

- pms@ithought.co.in
- www.ithought.co.in
- +91 95000 27285

Follow Us!







